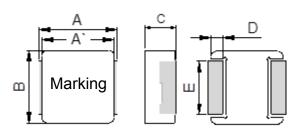
1. Part No. Expression:

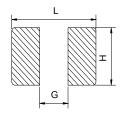
<u>PIA 1707 SP1R0 MN</u>

- (a)
- (b)
- (c)
- (d) (e)(f)
- a) Series Code
- b) Dimension Code
- c) Type Code
- d) Inductance Code
- e) Tolerance Code

f) Internal Control Code

2. Configuration & Dimensions:





Recommend PC Board Pattern

Note:

- The above PCB layout is for reference only.
 Solder paste thickness of 0.17mm and above is recommended.


Unit: mm

Α	A'	В	С	D	Е	G	Н	L
17.8±0.5	16.9±0.3	16.9±0.3	6.7±0.3	2.3±0.3	11.9±0.3	12.0 Ref.	12.5 Ref.	18.5 Ref.

3. Schematic:



4. Material List:



- Core
- Wire
- Terminal
- d) Ink



5. General Specification:

(a) Reliability test for this part meets AEC-Q200 standard.

(b) Operating Temp.: -55°C to +155°C (Including self - temperature rise)

(c) Storage Temp.: -55°C to +155°C (on board)

(d) Humidity Range: 85 ± 3% RH

(e) Heat Rated Current (Irms) will cause the coil temperature rise approximately Δt of 40°C

(f) Saturation Current (Isat Typ.) will cause L0 to drop approximately 30%.

(g) Part Temp. (Ambient + Temp. Rise) should not exceed 155°C under worst case operating conditions.

(h) Storage condition (component in its packaging)

i) Temperature: Less than 40°C

ii) Humidity: 60% RH

6. Electrical Characteristics:

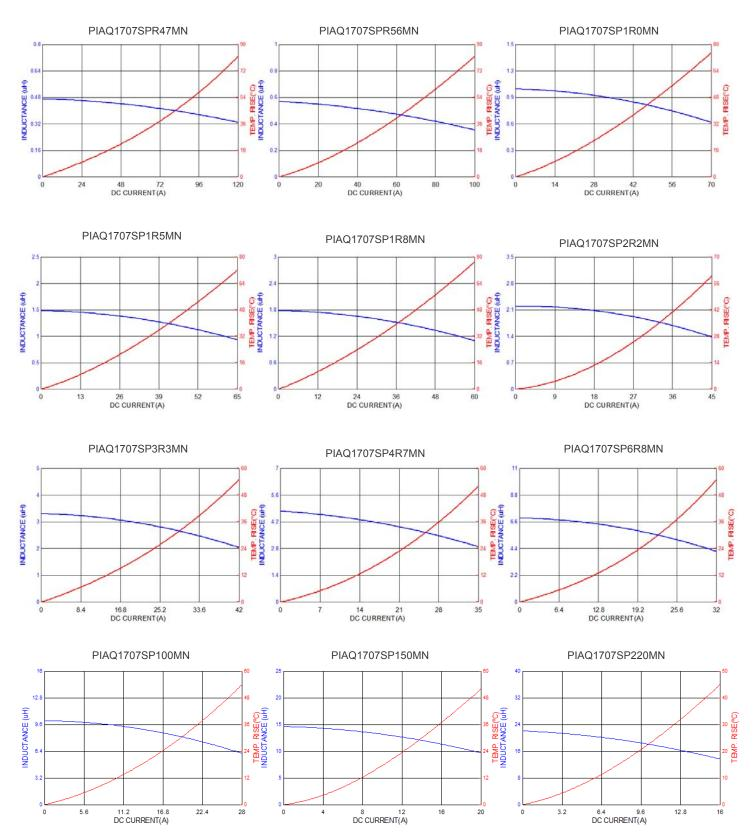
Part Number	Inductance Lo (uH)±20% @ 0A	Test Frequency, L	Irms (A) Typ.	Irms (A) Max.	Isat (A) Typ.	Isat (A) Max.	DCR (mΩ) Typ.	DCR (mΩ) Max.
PIAQ1707SPR47MN	0.47	100KHz/1.0V	60	55	110	100	0.7	0.9
PIAQ1707SPR56MN	0.56	100KHz/1.0V	56	50	80	70	0.81	0.97
PIAQ1707SP1R0MN	1.00	100KHz/1.0V	46	42	50	45	1.06	1.3
PIAQ1707SP1R5MN	1.50	100KHz/1.0V	39	35	46	40	1.5	1.8
PIAQ1707SP1R8MN	1.80	100KHz/1.0V	35	32	40	34	1.7	2.0
PIAQ1707SP2R2MN	2.20	100KHz/1.0V	32	30	35	32	1.8	2.2
PIAQ1707SP3R3MN	3.30	100KHz/1.0V	30	28	32	29	2.7	3.3
PIAQ1707SP4R7MN	4.70	100KHz/1.0V	28	26	29	26	3.7	4.5
PIAQ1707SP6R8MN	6.80	100KHz/1.0V	24	22	25	22	6.0	7.2
PIAQ1707SP100MN	10.0	100KHz/1.0V	21	19	22	19	9.2	10.6
PIAQ1707SP150MN	15.0	100KHz/1.0V	16	14	16	14	12.8	15.5
PIAQ1707SP220MN	22.0	100KHz/1.0V	13.5	11.5	13.5	11.5	20.5	24
PIAQ1707SP330MN	33.0	100KHz/1.0V	12	10	12	10	32	37
PIAQ1707SP470MN	47.0	100KHz/1.0V	9.5	8.0	9.5	8.0	40	47
PIAQ1707SP680MN	68.0	100KHz/1.0V	8.0	6.5	8.5	7.2	66	76
PIAQ1707SP820MN	82.0	100KHz/1.0V	6.5	5.7	8.0	6.5	69	83

Notes:

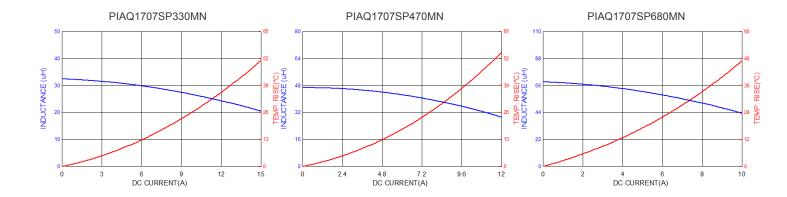
1) At all times, the current supplied to the product should not exceed Isat Max. value.

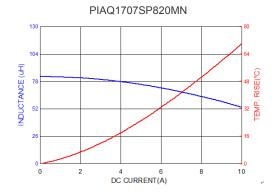


7. Characteristics Curves:









8. Soldering:

Mildly activated rosin fluxes are preferred. The minimum amount of solder can lead to damage from the stresses caused by the difference in coefficients of expansion between solder, chip and substrate. Our terminations are suitable for all re-flow soldering systems. If hand soldering cannot be avoided, the preferred technique is the utilization of hot air.

8-1 Solder Re-flow:

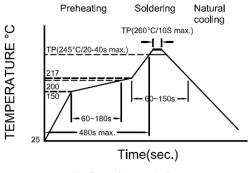
Recommended temperature profiles for re-flow soldering in Figure 1.

8-2 Soldering Iron (Figure 2):

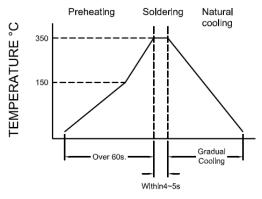
Products attachment with soldering iron is discouraged due to the inherent process control limitations. In the event that a soldering iron must be employed the following precautions are recommended.

Note:

- a) Preheat circuit and products to 150°C.
- b) 355°C tip temperature (Max.)
- c) Never contact the ceramic with the iron tip
- d) 1.0mm tip diameter (Max.)
- e) Use a 20 watt soldering iron with tip diameter of 1.0mm
- f) Limit soldering time to 4~5 secs.



Reflow times: 3 times max Fig.1

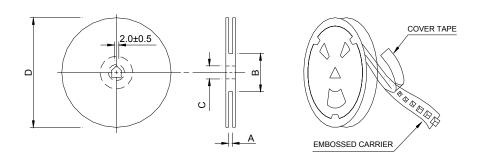


Iron Soldering times: 1 times max

Fig.2

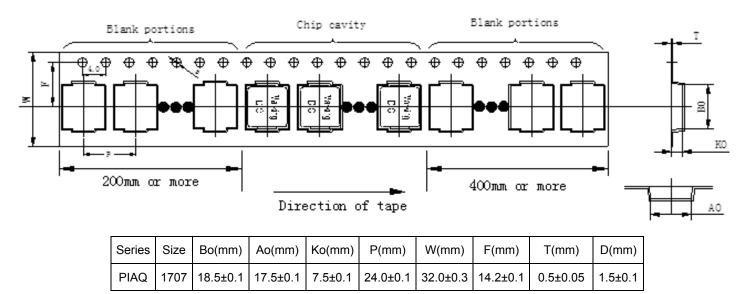
9. Packaging Information:

9-1 Reel Dimension:



Туре	A(mm)	B(mm)	C(mm)	D(mm)
13"x32mm	32.4+2/-0	100±2	13.5+0.5/-0.2	330

9-2 Tape Dimension:

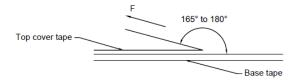


9-3 Packaging Quantity:

PIAQ	1707	
Chip / Reel	200	
Inner box	200	
Carton	800	



9-4 Tearing Off Force:



The force for tearing off cover tape is 10 to 130 grams in the arrow direction under the following conditions.

Room Temp.	Room Humidity (%)	Room atm (hPa)	Tearing Speed mm/min
5~35	45~85	860~1060	300

Application Notice:

1. Storage Conditions:

To maintain the solderability of terminal electrodes:

- a) Recommended products should be used within 12 months from the time of delivery.
- b) The packaging material should be kept where no chlorine or sulfur exists in the air.

2. Transportation:

- a) Products should be handled with care to avoid damage or contamination from perspiration and skin oils.
- b) Vacuum pick up is strongly recommended for individual components.
- c) Bulk handling should ensure that abrasion and mechanical shock are minimized.

 $NOTE: Specifications \ subject \ to \ change \ without \ notice. \ Please \ check \ our \ website \ for \ latest \ information.$

